SOURCE ACTIVITY

Peterloo Handkerchief



SOURCE ANALYSIS

To analyse a source it is important to remember the NOP structure:

N = Nature - What kind of source is it?


O = Origin - When was the source made? By whom?

P = Purpose - Why was the source made?

Using this structure have a go at analysing the following sources.



THE PETERLOO MASSACRE - BACKGROUND




In 1819 around 2% of the UK population had the right to vote and Manchester did not have its own Member of Parliament (MP).

A meeting was organised for 16 August at St Peter's Field in Manchester. The meeting was to discuss the need to change the law and allow working men the right to vote.

Teacher Notes: Explore the story of Peterloo by clicking on the image to access the Peterloo1819 website.



SOURCE: PETERLOO HANDKERCHIEF



Look at your copy of the source and describe:


- What can you see?
- What do you think is happening?



Peterloo commemorative handkerchief, around 1819 © People's History Museum

SOURCE: PETERLOO HANDKERCHIEF

USING THE NOP STRUCTURE ANALYSE THE FOLLOWING SOURCE:



What is the nature?

· What is the origin?

What is the purpose?



FURTHER QUESTIONS:

- Do you think the source was accurate?
- Is the source useful?

• What are the limitations of the source?

What other sources could you use to verify it?



SOURCE ACTIVITY

Manchester Heroes cartoon



SOURCE ANALYSIS

To analyse a source it is important to remember the NOP structure:

N = Nature - What kind of source is it?


O = Origin - When was the source made? By whom?

P = Purpose - Why was the source made?

Using this structure have a go at analysing the following sources.



THE PETERLOO MASSACRE - BACKGROUND



In 1819 around 2% of the UK population had the right to vote and Manchester did not have its own Member of Parliament (MP).

A meeting was organised for 16 August at St Peter's Field in Manchester. The meeting was to discuss the need to change the law and allow working men the right to vote.

Teacher Notes: Explore the story of Peterloo by clicking on the image to access the Peterloo1819 website.



SOURCE: MANCHESTER HEROES CARTOON



Look at your copy of the source and describe:

- What can you see?
- What do you think is happening?

Manchester Heroes print, by George Cruikshank, September 1819 © People's History Museum



SOURCE: MANCHESTER HEROES CARTOON

USING THE NOP STRUCTURE ANALYSE THE FOLLOWING SOURCE:



What is the nature?

• What is the origin?

What is the purpose?



Manchester Heroes print, by George Cruikshank, September 1819 © People's History Museum

FURTHER QUESTIONS:

- Do you think the source was accurate?
- Is the source useful?

• What are the limitations of the source?

What other sources could you use to verify it?



SOURCE ACTIVITY

The Belle Alliance cartoon



SOURCE ANALYSIS

To analyse a source it is important to remember the NOP structure:

N = Nature - What kind of source is it?


O = Origin - When was the source made? By whom?

P = Purpose - Why was the source made?

Using this structure have a go at analysing the following sources.



THE PETERLOO MASSACRE - BACKGROUND



In 1819 around 2% of the UK population had the right to vote and Manchester did not have its own Member of Parliament (MP).

A meeting was organised for 16 August at St Peter's Field in Manchester. The meeting was to discuss the need to change the law and allow working men the right to vote.

Teacher Notes: Explore the story of Peterloo by clicking on the image to access the Peterloo1819 website.



SOURCE: THE BELLE ALLIANCE CARTOON



Look at your copy of the source and describe:

- What can you see?
- What do you think is happening?

The Belle-alliance or the Female Reformers of Blackburn!!! print, 1819 © People's History Museum



SOURCE: THE BELLE ALLIANCE CARTOON

USING THE NOP STRUCTURE ANALYSE THE FOLLOWING SOURCE:



What is the nature?

• What is the origin?

What is the purpose?



The Belle-alliance or the Female Reformers of Blackburn!!! print, 1819 © People's History Museum

FURTHER QUESTIONS:

- Do you think the source was accurate?
- Is the source useful?

• What are the limitations of the source?

What other sources could you use to verify it?



SOURCE ACTIVITY

Witness to a Massacre graphic novel



SOURCE ANALYSIS

To analyse a source it is important to remember the NOP structure:

N = Nature - What kind of source is it?

O = Origin - When was the source made? By whom?

P = Purpose - Why was the source made?

Using this structure have a go at analysing the following sources.



THE PETERLOO MASSACRE - BACKGROUND




In 1819 around 2% of the UK population had the right to vote and Manchester did not have its own Member of Parliament (MP).

A meeting was organised for 16 August at St Peter's Field in Manchester. The meeting was to discuss the need to change the law and allow working men the right to vote.

Teacher Notes: Explore the story of Peterloo by clicking on the image to access the Peterloo1819 website.



SOURCE: WITNESS TO A MASSACRE



Look at your copy of the source and describe:


- What can you see?
- What do you think is happening?



© Polyp Schlunke Poole, Peterloo - Witness to a massacre, 2019

SOURCE: WITNESS TO A MASSACRE

USING THE NOP STRUCTURE ANALYSE THE FOLLOWING SOURCE:



• What is the nature?

• What is the origin?

What is the purpose?



FURTHER QUESTIONS:

- Do you think the source was accurate?
- Is the source useful?

• What are the limitations of the source?

What other sources could you use to verify it?



SOURCE ACTIVITY

Axel Void's Peterloo. Mural



SOURCE ANALYSIS

To analyse a source it is important to remember the NOP structure:

N = Nature - What kind of source is it?

O = Origin - When was the source made? By whom?

P = Purpose - Why was the source made?

Using this structure have a go at analysing the following sources.



THE PETERLOO MASSACRE - BACKGROUND



In 1819 around 2% of the UK population had the right to vote and Manchester did not have its own Member of Parliament (MP).

A meeting was organised for 16 August at St Peter's Field in Manchester. The meeting was to discuss the need to change the law and allow working men the right to vote.

Teacher Notes: Explore the story of Peterloo by clicking on the image to access the Peterloo1819 website.



SOURCE: AXEL VOID'S PETERLOO. MURAL



Look at your copy of the source and describe:

- What can you see?
- What do you think is happening?



Axel Void, Peterloo. mural, 2018 © People's History Museum

SOURCE: AXEL VOID'S PETERLOO. MURAL

USING THE NOP STRUCTURE ANALYSE THE FOLLOWING SOURCE:



What is the nature?

What is the origin?

What is the purpose?



FURTHER QUESTIONS:

- Do you think the source was accurate?
- Is the source useful?

• What are the limitations of the source?

What other sources could you use to verify it?





This learning programme for young people has been created by Manchester Histories and People's History Museum.

The programme is supported by The National Lottery Heritage Fund, Historic England and UK Parliament Education and has been co-designed with The Politics Project.





















